Summary for Quarterly April to June 2024: The second quarter of 2024 has been a period of notable achievements for PPHI Sindh, underscoring its commitment to enhancing healthcare services and infrastructure across the province. This summary highlights key initiatives and accomplishments in various areas, reflecting PPHI Sindh's multifaceted approach to public health improvement.

#### **Infrastructure Enhancements:**

- Laboratory Services: The inauguration of a state-of-the-art laboratory in Larkana has significantly enhanced diagnostic capabilities, allowing for more accurate and timely medical analysis.
- Medicine Management: The establishment of a new medicine warehouse at MCHC Kausar Hospital, Khairpur, has streamlined the supply chain, ensuring adherence to SOPs for essential medicines and reducing stock-outs.

#### **Healthcare Utilization:**

- Outpatient Department (OPD): The quarter saw a robust utilization of OPD services, with a total of 10.28 million visits, comprising 6.51 million new cases and 3.78 million follow-up cases. This high patient turnout reflects the trust in PPHI Sindh's healthcare services.
- Maternal Health Services: A significant focus on maternal health led to

87,669 deliveries, including 83,762 normal vaginal deliveries and 3,851 caesarean sections. Additionally, 193,444 Antenatal Care-1 (ANC-1) visits were conducted, underscoring PPHI Sindh's commitment to maternal and child health.

• Family Planning Initiatives: PPHI Sindh's family planning efforts included the distribution of 38,546 Postpartum Family Planning (PPFP) commodities and the administration of 49,701 Long-Acting Reversible Contraceptives (LARC), promoting informed family planning decisions.

#### **Disease Control and Prevention:**

- Tuberculosis (TB) Control: Through extensive screening, 228,456 TB suspects were examined, resulting in the identification and management of 2,435 positive cases, thereby enhancing TB control efforts in the region.
- **Hepatitis Control:** A comprehensive hepatitis screening and vaccination drive led to 1.1 million screenings and the administration of 1.06 million doses. The positivity rates were recorded at 5% for Hepatitis-C and 1% for Hepatitis-B, indicating a proactive approach in combating these diseases.

#### **Nutrition and Health Promotion:**

• Management of Acute Malnutrition: The Nutrition program admitted 20,550 children for treatment across 950 OTP sites, with an additional 996 children receiving care at 17 Nutrition Stabilization Centers

(NSCs).

• Health Facility Monitoring: PPHI Sindh conducted 23,396 visits and 613 monitoring calls to health facilities, ensuring the maintenance of high standards in healthcare delivery and addressing any service gaps. nutrition care.

#### **Capacity Building and Training:**

• PPHI Sindh facilitated 98 training sessions, reaching 1,706 participants. These sessions covered a range of essential topics, equipping health-care professionals with the necessary skills to deliver quality care.

These initiatives highlight PPHI Sindh's holistic approach to health-care, combining infrastructure development, service delivery, disease control, and community engagement. The organization remains committed to improving healthcare access and quality, ensuring a health-ier future for the people of Sindh.

# **ADDRESS**

PPHI Sindh Head Office, Bunglow C27/1, Block-2, Clifton, Karachi. Phone: (+92-21) 35872214, 35364045 E-mail: info@pphisindh.org.pk Website: www.pphisindh.org

#### FOR COMPLAINTS & SUGGESTIONS

Web: http://complaints.pphisindh.org Helpline: 0800-77755 Whatsapp: 0300-7267744 E-mail: helpline@pphisindh.org.pk

# **Quarter's Progress at a Glance**



TOTAL OPD 10,284,938



**NEW CASES** 6,507,137



**FOLLOW UP** CASES 3,777,801



**TOTAL DELIVERIES** 87,669



**NVDS** 83,762



C-SECTION 3,851




Total Deliveries, NVDs, C-Sections & PPFP 80,000 60,000 50,000 40,000 30,000 20,000 10,000



PPFP *38,546* 



ANC-1 193,444







HB<10 91,622



ANC-RW 556,487



**OCPS** 83,538



LARC 49,701



**INJECTABLES** 117,530



**FP VISITS** 



298,098

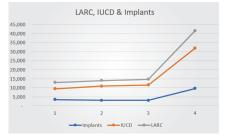


**TOTAL** ULTRASOUND 282,159

**IMPLANTS** 



21,247







**IUCDS** 28,454



**CONDOMS** 51,917



TOTAL LABS 3,947,235



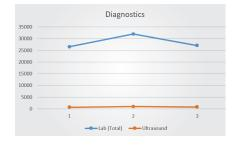
TB SUSPECTS 228,456



TB SLIDES 61,979



TB POSITIVE **CASES** 2,435



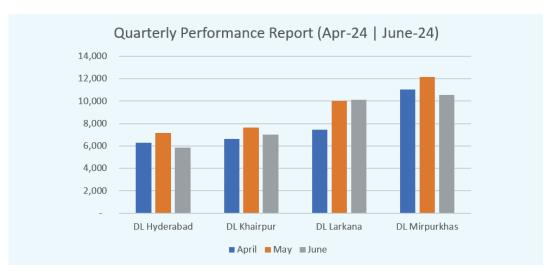
			HEPA	TITIS SCR	EENING 8	VACCINA	ATION			
	Rapid	Test Done o	n RDT	Rapid Test Done on RDT			Doses			
Region	Total H	lepatitis-C Pı	ogress	Total H	lepatitis-B Pı	rogress			)C3	
	Test Done	Reactivate	Positivity Ratio	Test Done	Reactive	Positivity Ratio	Children <12 (OPD+GP)	Adult	MH + FP	Total Doses
RO I	94481	5193	5%	94477	942	1%	56191	85598	19869	161,658
RO II	80490	2968	4%	80384	811	1%	63165	83488	30474	177,127
RO III	141703	6411	5%	165696	2523	2%	100473	139027	28107	267,607
RO IV	150564	8565	6%	150486	2357	2%	67279	141053	23075	231,407
RO V	90467	6112	7%	82318	1314	2%	67405	111579	21220	200,204
RO VI	24280	1501	6%	24279	920	4%	7385	14146	4650	26,181
Grand Total	581985	30750	5%	597640	8867	1%	361898	574891	127395	1064184

	UC (	CATEGORIZA	TION P1 - P3	(0-11m)	
S.No.	District	Cat-1	Cat-2	Cat-3	Cat-4
1	Dadu	27	0	25	0
2	Khairpur-A	41	0	0	0
3	Khairpur-B	35	0	0	0
	Total	103	0	25	0

	UC C	ATEGORIZAT	TION P1 - MR	I (0-11m)	
S.No.	District	Cat-1	Cat-2	Cat-3	Cat-4
1	Dadu	21	4	24	3
2	Khairpur-A	37	4	0	0
3	Khairpur-B	35	0	0	0
	Total	93	8	24	3

# **Lab and Pathology**

		Quarterly Performand	e of PPHI Labs	
S.No.	District Lab Name	Apr, 2024	May, 2024	Jun, 2024
1	Mirpurkhas	11,047	12,132	10,561
2	Khairpur Mir's	6,631	7,621	7,005
3	Larkana	7,459	9,995	10,108
4	Hyderabad	6,265	7,145	5,866
	Total	31,402	36,893	33,540



# **Progress Report of RHCs under PPHI Sindh's Management**

DUG N		OPD			ANC-1			DELIVERIE	S
RHC Name	Jan	Feb	Mar	Jan	Feb	Mar	Jan	Feb	Mar
MCH Kausar Hospital	3437	4291	4621	529	500	542	142	95	126
MCH Murad Memon	12705	13214	14192	322	377	403	63	63	79
MCHC Mirpur Mathelo	3339	4287	3734	670	762	973	599	485	450
MCHC Mirwah	2360	2208	1703	151	135	125	115	104	71
RHC Arazi	3113	2997	3300	72	70	57	12	13	6
RHC Badah	11025	11248	14095	209	271	225	102	103	107
RHC Banguldero	6369	6714	7797	99	120	123	62	56	28
RHC Bhan	20437	18543	18099	316	283	290	207	109	109
RHC Bhit Shah	21119	20931	20382	410	430	380	125	109	115
RHC BULRI SHAH KARIM	10154	9006	10886	319	278	277	184	161	201
RHC CHAMBER	15263	14018	14138	338	312	393	100	96	100
RHC Chohar Jamali	12233	15627	11440	254	239	217	92	93	116
RHC Daur	18435	17336	19138	230	344	307	52	42	39
RHC GARHI HASSAN	6535	6395	6673	60	62	194	105	75	86
RHC Gerello	7212	7026	8728	151	147	138	70	64	48
RHC Ghari Khuda Bux Bhutto	12931	13679	15606	170	216	170	51	42	20
RHC Halani	21340	22479	26125	194	187	140	63	61	65
RHC Islamkot	12469	10751	11221	285	288	331	141	106	122
RHC JAFFAR KHAN LAGHARI	5539	5771	5592	53	72	137	31	35	28
RHC JAM NAWAZ ALI	5610	5984	5798	118	104	139	21	14	35
RHC Jhangara	6288	5274	5434	204	158	144	39	29	30
RHC Jhudo	12785	11646	11305	139	115	153	56	79	59
RHC Kario Ganhwar	6162	5292	6102	145	160	137	101	84	67
RHC Khanpur	14930	14550	17970	175	185	304	113	58	83
RHC Kheensar	4795	4134	4316	207	178	181	93	77	79
RHC Khokhrapar	7083	6537	6417	60	60	65	11	15	24
RHC Nasirabad	16011	17772	19261	212	217	242	84	89	85
RHC Nindo	8863	9212	9932	159	156	423	62	51	52
RHC Old Thaana	7379	7153	6500	190	182	175	49	33	36
RHC Pir Jo Goth	22291	21863	22227	268	255	284	51	46	37
RHC Rehri Mirani	9148	9433	6569	200	135	90	26	26	32
RHC Sita Road	10387	11059	12925	150	172	171	106	63	51
RHC Tando Jam	22079	21900	22641	265	320	325	145	126	134
RHC Tangwani	5600	6356	5837	137	176	150	154	85	68
SGH Ibrahim Hyderi	24276	26753	22441	470	401	412	82	73	82
SGH Jannat Gull	8418	8284	5964	210	168	149	60	44	50
SGH Naudero	25635	29181	35849	434	400	302	181	138	110
THQ Arija	10780	12155	12657	266	134	231	81	72	65
THQ Dokri	29541	31224	30348	374	372	632	161	139	137
THQ Ratodero	23866	26040	25759	392	628	497	176	111	114

ΕΔM	IILY PLANN	UNG		LAB TESTS			LTRASOUN	ID.
Jan	Feb	Mar	Jan	Feb	Mar	Jan	Feb	Mar
269	305	231	11388	9786	9824	2176	1975	1736
124	186	122	12269	10443	8667	415	1066	539
547	527	483	13912	13625	14974	2433	2486	2454
103	91	71	2678	2672	1910	405	349	302
40	48	80	736	980	963	40	39	20
304	302	233	2770	4516	4379	591	864	904
122	121	85	2544	2768	4225	202	318	331
387	369	415	5783	5613	5396	526	432	450
552	390	452	6213	5803	6260	1232	1093	1122
353	308	371	4964	4200	5224	720	746	741
92	113	191	5902	5778	6843	720	645	810
317	285	283	5720	207	2375	597	724	718
235	266	248	5781	6700	6698	686	760	785
223	185	250	2309	1913	2963	204	183	354
283	280	264	2710	3275	3985	108	200	212
210	151	158	4613	5299	6595	1114	940	1133
248	265	200	7149	6459	8507	705	910	877
331	196	282	7295	6646	7988	1156	1058	1307
117	114	138	2105	2476	3570	66	79	116
103	56	85	2760	2775	3560	171	214	448
99	100	95	2481	1552	1358	189	158	155
236	230	228	5348	5011	4916	1060	863	902
144	117	108	3169	2591	2931	326	285	327
190	116	135	4279	5112	5728	1011	434	910
82	82	75	2198	2058	2393	317	147	147
137	138	150	2883	1533	1543	72	93	125
205	299	283	6425	6439	8257	314	327	378
149	128	117	3514	2866	5775	180	188	421
142	226	125	5795	5952	3933	46	136	252
130	147	144	5940	6723	8086	1233	1312	1424
95	102	77	2115	1844	1258	393	267	219
173	160	211	3145	3995	4052	560	590	580
277	291	489	7707	7383	7170	792	932	729
201	200	204	5956	5039	4611	106	182	246
105	140	218	7271	6624	4755	532	537	631
157	114	169	2243	1868	1648	606	575	515
363	358	285	8936	8894	10353	1650	1545	1820
201	204	277	3805	2858	3261	413	500	491
373	522	637	8094	8301	7701	1010	1006	1105
357	422	439	16747	15357	19392	611	852	1038









# **Quarterly Nutrition Program Updates**

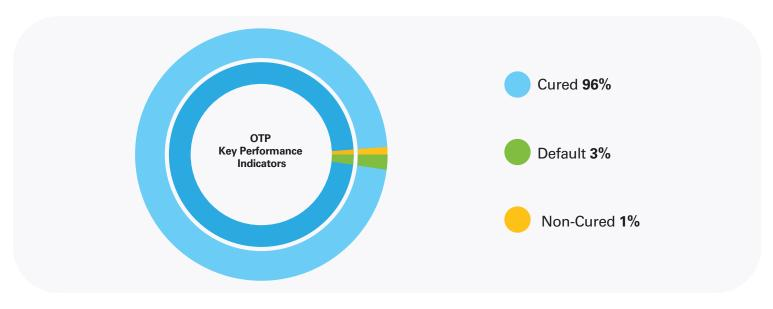
# District wise number of under 5 years children Screened, SAM Admission, and Exits from OTP Program

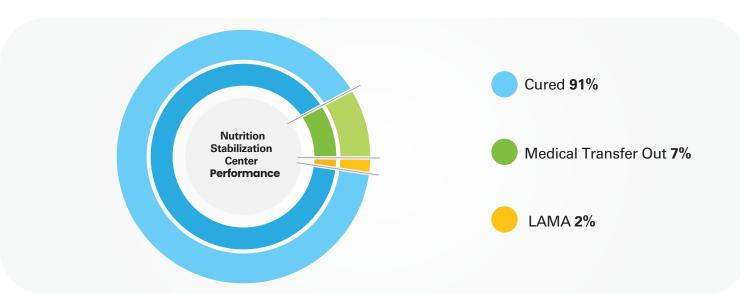
Sr. No.	District	No. of 6 to 59 months children Screened	No. of SAM Children Admission	No.of Cured	No. of Default	No. of Non Cured	No. of Medical Transfer	No. of Transfer to Inpatient (NSC)	No. of Others
1	Badin A	14,277	602	410	3	5	1	30	12
2	Badin B	13,251	649	496	15	20	1	27	23
3	Dadu	17,522	1,049	866	33	2	9	37	2
4	Ghotki	21,290	1,270	1,012	-	1	13	133	14
5	Hyderabad	33,233	926	632	13	4	7	74	24
6	Jacobabad	23,482	658	527	32	1	7	4	10
7	Jamshoro	22,393	1,168	812	36	11	6	72	8
8	Kashmore	14,869	752	740	5	-	1	28	5
9	Khairpur A	17,492	737	674	2	2	13	26	14
10	Khairpur B	17,189	588	497	18	6	1	15	4
11	Larkana	17,784	867	843	36	6	4	49	24
12	Matiari	17,057	481	407	20	10	17	14	7
13	Mirpurkhas A	13,188	790	547	6	3	2	29	5
14	Mirpurkhas B	10,537	600	471	6	3	11	22	7
15	Naushero Feroz	23,599	893	747	16	5	7	37	14
16	Qambar Shahdadkot	15,778	762	743	24	5	8	36	1
17	Sanghar A	26,245	1,025	727	5	18	15	72	14
18	Sanghar B	14,530	535	367	4	1	21	17	34
19	Shaheed Benazirabad	21,069	765	667	2	3	34	37	8
20	Shikarpur	15,837	517	322	3	1	7	9	5
21	Sujawal	8,867	541	317	5	1	1	7	3
22	Sukkur	17,154	789	682	1	8	9	43	13
23	Tando Allahyar	13,037	478	447	32	-	4	12	23
24	Tando M. Khan	10,940	596	415	42	9	2	31	31
25	Tharparkar	24,031	1,201	866	72	51	1	97	52
26	Thatta	10,516	642	478	32	5	3	3	6
27	Umerkot	17,289	669	530	12	6	8	44	14
	TOTAL	472,456	20,550	16,242	475	187	213	1,005	377



# District wise number of under 5 years children SAM with medical complication Admission, and exits from Nutrition Stabilization Center

Sr. No.	District	No. of Admission in NSC	No. of Cured	No. of LAMA	No. of Transfer Out
1	Badin	38	27	-	12
2	Ghotki	64	59	-	6
3	Hyderabad	104	85	7	7
4	Jamshoro	225	224	-	3
5	Kashmore	16	15	1	2
6	Khairpur	68	62	-	2
7	Mirpurkhas	69	50	3	8
8	Nasuhehro Feroze	42	31	-	5
9	Sanghar	124	128	-	-
10	Shahed Benazirabad	44	38	-	6
11	Sukkur	34	30	-	10
12	Tharparkar	124	129	1	7
13	Umerkot	44	35	3	4
	Total	996	913	15	72





# Repair & Renovation Schemes - 2023-24

Schemes	Total No. of Schemes	No. of schemes Cancelled	NIT in Process	No. of Schemes Progress	No. of Schemes Completed	Budget Allocation Rs.M	Release Expenditure Rs.M
Major (New & Carry Forwarded)	78	5	0	12	61	457.882	324.947
Total	78	05	0	12	61	457.882	324.947

#### RHC KHENSAR, DISTRICT THARPARKAR





#### GD MOOSA JAN SARHANDI, DISTRICT UMERKOT





GD Lar Bhan DO Kamber





GD Moosa Jan Sarhandi, District Umerkot





RHC Nasirabad DO Kamber







# **Training and Capacity Building**

	Total Numb	er of Trainings Conducted from <i>i</i>	April - June 2024
S.No.	Region	Total Trainings Conducted	Total Participants Trained
1	RO-1	17	298
2	RO-2	16	266
3	RO-3	24	369
4	RO-4	11	183
5	RO-5	22	460
6	RO-6	8	130
	Total	98	1,706

# Monitoring

	Н	lealth Facility Tele Mo	nitoring Sy	stem	
S.No.	Region	Total Monitors	Total Follow up Call	Calls New Call	Grand Total
1	Head Office	8	15	119	134
2	Hyderabad	3	64	66	130
3	Larkana	2	0	3	3
4	Mirpurkhas	3	86	43	129
5	SBA	2	24	106	130
6	Sukkur	2	3	87	90
	Total	20	192	421	613

	Monitoring Visits	
Staff Details	Designation	Visit Count
	Regional Director	-
Regional	Regional Manager Monitoring & Evaluation	513
Staff	Public Health Specialist	193
	Regional Manager MNCH	228
	District Manager	2 (00
	• District Mariager	2,499
	Executive Monitoring & Evaluation	3,645
District Staff		<u> </u>
	Executive Monitoring & Evaluation	3,645
	Executive Monitoring & Evaluation  Medical Officer	3,645 2,013





In a significant move to eradicate polio from the region, medical and public health students will actively participate in the upcoming polio campaign. This decision was made in a recent high-profile meeting chaired by the Minister for Health and Population Welfare, Dr. Azra Pechuho and Chief Secretary Sindh, Syed Asif Haider Shah. The meeting was also attended by PPHI Sindh CEO, Mr. Javed Ali Jagirani.





The Chief Minister Sindh, Syed Murad Ali Shah met with a delegation of the World Bank led by its Country Director, Mr. Najy Benhassihne, where the focus was on addressing critical environmental drivers of stunting in the province. The meeting, also attended by the CEO PPHI Sindh, Mr. Javed Ali Jagirani and other key stakeholders, underscored the importance of water, sanitation, hygiene, and the agri-food system in combating child stunting.





The newly established CEmONC services including C-Section services at Rural Health Centre (RHC) Daur were launched during a notable ceremony along with the unveiling of a new ambulance by the esteemed Dr. Azra Fazal Pechuho, Minister of Health and Population Welfare Department, Government of Sindh, and the CEO of PPHI Sindh, Mr. Javed Ali Jagirani, alongside Regional Director of RO SBA, Dr. Zuhaib Islam Abbasi.






PPHI Sindh marked a historic milestone with the inauguration of its first General Surgery Operation Theater at SGH Murad Memon in District Malir. The ceremony was graced by Mr. Fazal ur Rehman, Chairman of the Board of Directors, Board Member Miss Nargis Ali Akbar Ghalo, CEO Mr. Javed Ali Jagirani, and COO Mr. Riaz Hussain Rahoojo.





The 44th Board of Directors (BoD) Meeting of PPHI Sindh was held during the quarter to evaluate the organization's yearly progress and strategize for enhanced healthcare delivery across the province. Chaired by Mr. Fazal-ur-Rehman, Chairman BOD, the meeting aimed to review ongoing initiatives, discuss the annual performance, and plan future developments presented by Mr. Javed Ali Jagirani, CEO PPHI Sindh.





The CEO of PPHI Sindh, chaired a monthly progress meeting attended by heads of all departments. The meeting, held at PPHI Sindh Head Office, served as a platform to review ongoing initiatives, address challenges, and strategize for future endeavors.





The inauguration of the newly renovated Basic Health Unit (BHU) Model Village, now elevated to BHU Plus, was done by the CEO, Mr. Javed Ali Jagirani. The inauguration ceremony was graced by the presence of several key officials, including RD RO VI Mr. Abdul Raheem, DHS Dr. Zakir, DD-SC Dr. Falak, DD-TCB Dr. Parwar, and RMMNCH RO-VI Dr. Shazia Zeeshan.





In a collaboration between the Social Protection Authority (SPA), World Bank, and PPHI Sindh, a comprehensive performance review of the NHSP-1000 Days project and MCSP-CCT was conducted. The discussion, with a special focus on enhancing accessibility to service delivery and improving infrastructure, emphasized key strategies for progress. Led by esteemed participants from SPA and World Bank, including Mr. Sohail S. Abbasi, Senior Social Protection Specialist, Mr. Ahmad Faruq Taraq, MIS Consultant, and Ms. Sarah Nizamani, Social Protection Consultant, the review delved into crucial areas of program enhancement. PPHI Sindh's notable participants, including CEO, Mr. Javed Ali Jagirani, COO, Mr. Riaz Hussain Rahoojo, DHS, Dr. Zakir Ali, DD Secondary, Dr. Falak, DD MNCH, Dr. Rabia, DD Research Ms. Neelofer, and Manager Training & Capacity Building Dr. Beenish.





In a collaborative effort to strategize the future of healthcare initiatives, representatives of the World Bank 1000 Days Program and PPHI Sindh's Management and Technical Teams recently convened for discussions. The meeting, held at PPHI Sindh Head Office, aimed to chart the way forward for ongoing programs and initiatives, focusing on key areas of improvement and innovation.





The CEO Mr. Javedd Ali Jagirani inaugurated the repair and renovation of RHC Bulri Shah Kareem. He was joined by other team members including Mr. Mola Bux Solangi, Regional Director RO1 Hyderabad, and Dr. Zakir Punar, Director of Health Services. Additionally, a Neonatal Intensive Care Unit (NICU) and Peads Ward were also inaugurated at RHC Tando Jam.





CEO Mr. Javed Ali Jagirani chaired the quarterly Joint Performance Review Meeting (PRM) of Region Q1 2024, fostering collaboration among teams from RO I and VI. The meeting, attended by DHS, Regional Directors, District Managers, and their teams, highlighted efforts to enhance healthcare delivery and service quality.





The first-ever Blood Bank and NICU were inaugurated at RHC Bhit Shah, Matiari by the CEO Mr. Javed Ali Jagirani. The NICU will provide Incubator, phototherapy & warmer services to the poor and aid in quality care under the supervision of trained staff round the clock. The first ever Blood Bank of public sector, will provide free of cost services to the community under a controlled environment ensuring IPC standards that will prevent the transfusion related infections.





The CEO PPHI Sindh, Mr. Javed Ali Jagirani conducted a comprehensive field visit to the Tehsil Headquarters (THQ) Hospital Bakrani @ Arija and the Rural Health Center (RHC) Banguldero in District Larkano. This visit was aimed at assessing the healthcare services and facilities provided at these centers and ensuring that they meet the high standards set by PPHI Sindh. A Regional Monthly Review Meeting (MRM) was held for Region Larkano (RO-III) and Region Sukkur (RO-IV) chaired by CEO, Mr. Javed Ali Jagirani at the Conference Hall, Region Office Larkano. The meeting brought together key team members to review the performance and progress of healthcare initiatives in these regions.

# Employee(s) of the Month












# عارق المرادة







یی بی ایچ آئی کی جانب سے مہیا کی جانے والی خدمات کے متعلق رہنمائی یا شکایت كى صورت ميں مندرجه بالا ميلپ لائن پرمفت كال كريں يا مندرجه ذيل اى ميل، ويب سائك يا والش ايب يررابطه كريں۔



http://complaints.pphisindh.org







PPHI Sindh Head Office, Bunglow C27/1, Block-2, Clifton, Karachi. Tel: +92 21 35872214, +92 21 35364045 | www.pphisindh.org To get news about PPHI Sindh like us









